

INSTRUCTIONS for: Petrol Engine Setting/Locking Kit AUDI 3.0 V6 - Belt Drive Model No: VSE5051

Thank you for purchasing a Sealey product. Manufactured to a high standard this product will, if used according to these instructions and properly maintained, give you years of trouble free performance.

Δ

IMPORTANT: PLEASE READ THESE INSTRUCTIONS CAREFULLY. NOTE THE SAFE OPERATIONAL REQUIREMENTS, WARNINGS AND CAUTIONS. USE THE PRODUCT CORRECTLY AND WITH CARE FOR THE PURPOSE FOR WHICH IT IS INTENDED. FAILURE TO DO SO MAY CAUSE DAMAGE AND/OR PERSONAL INJURY AND WILL INVALIDATE THE WARRANTY. PLEASE KEEP INSTRUCTIONS SAFE FOR FUTURE USE.

1. SAFETY INSTRUCTIONS

- □ WARNING! Ensure Health and Safety, local authority and general workshop practice regulations are adhered to when using tools.
- X DO NOT use tools if damaged.
- ✓ Maintain tools in good and clean condition for best and safest performance.
- ✓ Ensure that a vehicle which has been jacked up is adequately supported with axle stands.
- X DO NOT attempt to start engine or move vehicle whilst in gear with timing devices fitted.
- ✓ Always display a warning notification on steering wheel when timing engine components.
- ✓ Wear suitable clothing to avoid snagging. Do not wear jewellery and tie back long hair.
- ✓ Wear approved eye protection. A full range of personal safety equipment is available from your Sealey dealer.
- ✓ Account for all tools, locking bolts, pins and parts being used and do not leave them in or near the engine.
- ✓ When not in use, store in a safe, dry, childproof location.
- □ WARNING! Incorrect or out of phase camshaft timing can result in contact between valve head and piston crown causing damage to the engine.
- ▲ IMPORTANT: Always refer to the vehicle manufacturer's service instructions, or a proprietary manual, to establish the current procedure and data. These instructions are provided as a guide only.
- □ WARNING! The warnings, cautions and instructions discussed in this manual cannot cover all possible conditions and situations that may occur. It must be understood that common sense and caution are factors which cannot be built into this product, but must be applied by the operator.

2. APPLICATIONS

Suitable for 3.0 Litre V6 petrol engines. Kit contains camshaft and crankshaft setting and locking tools, plus camshaft sprocket adjusting tool and tensioner retaining pins.

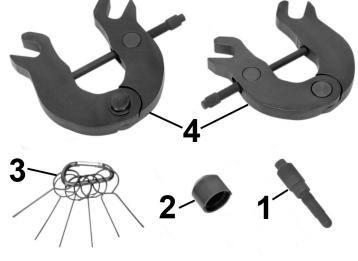
Engine Codes: ASN, BBJ - 3.0 Litre V6 - fitted to:

AUDI: A4 3.0 V6 (01-08) A6 3.0 V6 (01-08)

A8 3.0 V6 (01-08)

3. CONTENTS

No.	Part No.	OEM No.	Part Name
1	VSE5051-01	T40026	Crankshaft Locking Pin
2	VSE5051-02	T40028	Camshaft Adjusting Tool
3	VSE5051-03	T40011	Tensioner Retaining Pins
4	VSE5051-04	T40030	Camshaft Locking Tools (Pair)



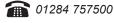
NOTE: It is our policy to continually improve products and as such we reserve the right to alter data, specifications and component parts without prior notice. **IMPORTANT:** No liability is accepted for incorrect use of this product.

WARRANTY: Guarantee is 12 months from purchase date, proof of which will be required for any claim.

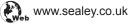
INFORMATION: For a copy of our latest catalogue and promotions call us on 01284 757525 and leave your full name and address, including postcode.



Sole UK Distributor, Sealey Group, Kempson Way, Suffolk Business Park, Bury St. Edmunds, Suffolk, IP32 7AR



📥 01284 703534





sales@sealey.co.uk