

**INSTRUCTIONS FOR:** 

# CORDLESS 5 SMD LED + 3W CREE RECHARGEABLE INSPECTION PENLIGHT LITHIUM-ION

Model No: LED035

Thank you for purchasing a Sealey Product. Manufactured to a high standard this product will, if used according to these instructions and properly maintained, give you years of trouble free performance.



IMPORTANT: PLEASE READ THESE INSTRUCTIONS CAREFULLY. NOTE THE SAFE OPERATIONAL REQUIREMENTS, WARNINGS AND CAUTIONS. USE THIS PRODUCT CORRECTLY AND WITH CARE FOR THE PURPOSE FOR WHICH IT IS INTENDED. FAILURE TO DO SO MAY CAUSE DAMAGE AND/OR PERSONAL INJURY AND WILL INVALIDATE THE WARRANTY. PLEASE KEEP INSTRUCTIONS SAFE FOR FUTURE USE.

## 1. SAFETY INSTRUCTIONS

- 1.1. GENERAL.
- ✓ Ensure the penlight is correctly charged before initial use.
- **DO NOT** turn the light on when it is being re-charged.
- **DO NOT** shine directly into your, other person's or animal's eyes.
- X DO NOT allow children to use the penlight.
- X DO NOT use the penlight if you suspect that the battery or the penlight casing is damaged.
- X DO NOT immerse the penlight in water.
- When not in use store the penlight in a safe, dry, childproof location.
- 1.2. ELECTRICAL SAFETY.


#### USE ONLY THE SUPPLIED MAINS CHARGER PLUG FOR CONNECTING TO THE MAINS POWER SUPPLY.

- □ WARNING! It is the user's responsibility to read, understand and comply with the following electrical instructions:
  You must ensure the risk of electric shock is minimised by the installation of appropriate safety devices. An RCCB (Residual Current Circuit Breaker) should be incorporated in the main distribution board. We also recommend that an RCD (Residual Current Device) is used with all electrical products, particularly portable equipment which is plugged into an electrical supply not protected by an RCCB.
  You must also read and understand the following instructions concerning electrical safety.
- 1.2.1. **The Electricity At Work Act 1989** requires all portable electrical appliances, if used on business premises, to be tested by a qualified electrician, using a Portable Appliance Tester (PAT), at least once a year.
- 1.2.2. **The Health & Safety at Work Act 1974** makes owners of electrical appliances responsible for the safe condition of the appliance and the safety of the appliance operator. If in any doubt about electrical safety, contact a qualified electrician.
- 1.2.3. You must ensure that you:
- Inspect the charger plug, cable and connector for wear and damage to ensure items are safe before connecting to the mains power supply. If worn or damaged DO NOT use.
- ✓ Check cables are always protected against short circuit and overload.
- ✓ Important: Check that the voltage marked on the charger plug is the same as the power supply to be used.
- **X DO NOT** pull the charger plug from the mains socket by the lead.
- X DO NOT use any other type of charger with this product.
- X DO NOT place the connector into any area of the spotlight except the correct jack inlet socket.
- X DO NOT try to take the charger plug apart.
- X DO NOT use the charger plug to charge or power any other electrical item.
- X DO NOT get the charger wet, or use in wet, damp conditions (for indoor use only).
- WARNING! NEVER substitute a standard 13 Amp 3 pin plug, or any other type of plug, for the charger plug.

## 2. INTRODUCTION & SPECIFICATION

Small, compact design is ideal for keeping in pocket. Features 6 super bright LEDs. 5 SMDs (Surface Mount Devices) for use as an inspection lamp and 1 ultra bright 3W CREE in top for use as a directional torch. Push on/off button on front of casing. Rechargeable Lithium-ion battery for extra-long use. Supplied with USB lead and mains charger.

Model No:	LED035
Battery:	3.7V 1.2Ah Li-ion
LED Quantity:	6
Lumen Output:	
Charging Time:	4hrs
Operating Time:	4hrs
Length:	190mm



#### 3. OPERATION

- 3.1. OPERATION
- □ WARNING! Ensure that you read, and fully understand the safety instructions before use.
- 3.1.2. Charge the battery before use.
  - IMPORTANT: Ensure the light is turned 'Off' whilst charging. Failure to do so will damage the charger plug.
- 3.1.3. The penlight can be charged from either the mains adaptor or from a computer via the USB cable; the charging jack is connected into the charging port in the base.
- 3.1.3. A full charge takes approximatelty 4 hours, allowing up to 4 hours of use.
- 3.1.4. Whilst charging, a red LED shows in the SMD display; a green LED shows when charged.
- 3.1.5. As this light is fitted with a lithium-ion battery, it can be charged at any time; there is no 'memory' effect with this type of battery.
- 3.1.6. The first press of the switch (fig.1) illuminates the CREE LED in the end, the second press lights the SMD's arranged on the front of the unit. **WARNING:** Ensure that the penlight is pointing away from you before operating the switch.

#### **Environmental Protection.**



Recycle unwanted materials instead of disposing of **them as waste.** All tools, accessories and packaging should be sorted, taken to a recycle centre and disposed of in a manner which is compatible with the environment.





The battery may be removed by loosening the six small cross-headed screws in the casing and splitting along the centre seam.

# WEEE Regulations.



Dispose of this product at the end of its working life in compliance with the EU Directive on Waste Electrical and Electronic Equipment. When the product is no longer required, it must be disposed of in an environmentally protective way. Contact your local solid waste authority for recycling information.

Under the Waste Batteries and Accumulators Regulations 2009, Jack Sealey Ltd are required to inform potential purchasers of products containing batteries (as defined within these regulations), that they are registered with Valpak's registered compliance scheme.

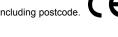
Jack Sealey Ltd's Batteries Producer Registration Number (BPRN) is BPRN00705

NOTE: It is our policy to continually improve products and as such we reserve the right to alter data, specifications and component parts without prior notice.

IMPORTANT: No liability is accepted for incorrect use of this product.

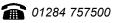
WARRANTY: Guarantee is 12 months from purchase date, proof of which will be required for any claim.

**INFORMATION:** For a copy of our latest catalogue and promotions call us on 01284 757525 and leave your full name and address, including postcode.





Sole UK Distributor, Sealey Group, Kempson Way, Suffolk Business Park, Bury St. Edmunds, Suffolk, IP32 7AR





01284 703534 sales@sealey.co.uk

Original Language Version