

6 X 8M VEHICLE FIRE SAFETY BLANKETS

MODEL NO: **EV500, EV1000**

Thank you for purchasing a Sealey product. Manufactured to a high standard, this product will, if used according to these instructions, and properly maintained, give you years of trouble free performance.

IMPORTANT: PLEASE READ THESE INSTRUCTIONS CAREFULLY. NOTE THE SAFE OPERATIONAL REQUIREMENTS, WARNINGS & CAUTIONS. USE THE PRODUCT CORRECTLY AND WITH CARE FOR THE PURPOSE FOR WHICH IT IS INTENDED. FAILURE TO DO SO MAY CAUSE DAMAGE AND/OR PERSONAL INJURY AND WILL INVALIDATE THE WARRANTY. KEEP THESE INSTRUCTIONS SAFE FOR FUTURE USE.



ns protectiv gloves

1. SAFETY

1.1. PERSONAL SAFETY

Wear fire-resistant clothing, gloves, etc. to avoid injury when using the fire blanket. These instructions are provided as a guide only. Always refer to the vehicle manufacturer's service instructions, or a proprietary manual, to establish the current procedure and data. Inspect the fire blanket for damage before use. **IMPORTANT:** Once in position, the blanket should not be removed until emergency services have assessed the situation.

1.2. OXYGEN DEPRIVATION

EV fire blankets work by cutting off the oxygen supply to the fire, which starves the fire of the oxygen it needs to continue burning. This helps to rapidly extinguish the fire and prevent it from spreading.

NOTE: In electric vehicles, even without oxygen the lithium battery will continue burning. We therefore recommend that a fire blanket be kept on the tow truck when transporting electric vehicles.

1.3. QUICK RESPONSE

EV fire blankets are designed to be quickly deployed in the event of a fire, allowing for rapid containment and extinguishing of the fire. **1.4. REUSABLE**

Please note the EV500 is for single-use only. The EV1000 can be reused up to 5 times if the blanket has been closely inspected and fabric is not compromised.

2. INTRODUCTION

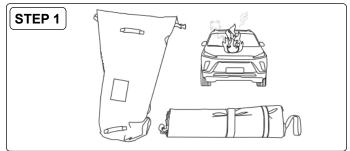
Fire safety blanket for use on electric, hybrid, petrol and diesel vehicles. Designed for quick deployment on any vehicle as an effective method to contain flames, smoke and toxic fumes. Suitable for isolating and extinguishing high temperature fires produced from EV car batteries. Effectively starves oxygen to control self-oxygenating EV battery fires and prevents damage of thermal runaway and toxic fumes. Manufactured from high performance materials to withstand direct continuous temperatures. Ideal for areas with high concentrations of cars such as car parks, garages, ferries, breakdown situations and controls risk of damage to surrounding infrastructure and other vehicles. Supplied in durable waterproof storage bag with straps for easy transportation and storage.

3. SPECIFICATION

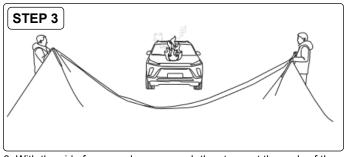
MODEL NO:	EV500	EV1000	* EV500 is designed for single-use.
Nett Weight:	29kg	36kg	** EV1000 can be used up to 5 times ONLY if the blanket has been closely inspected and fabric is NOT compromised.
Size:	6 x 8m	6 x 8m	
Material:	Fibreglass Fabric	High Silica	
Coating:	Silicone	PU	
Thickness:	0.45mm	0.6mm	
Instant Working Temperature:	1000°C	1500°C	
Continuous Working Temperature:	500°C	1000°C	
Usage	Single Use*	Up to 5 times**	

4. OPERATION

IMPORTANT: The fire blanket requires 2 people to deploy.



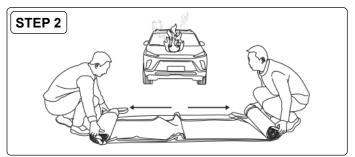
1. Remove the fire blanket from the packaging and place it on the floor in front of the car on fire.



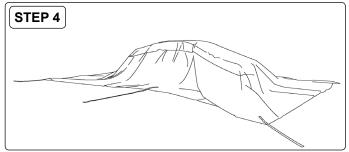
3. With the aid of a second person, grab the straps at the ends of the blanket. Pull the blanket over the car in one continuous motion.

5. MAINTENANCE

- 5.1. Store in bag provided, keep in a cool, dry place away from direct sunlight.
- 5.2. EV500 is for single-use only and should be disposed of in accordance with local regulations.
- 5.3. EV1000 can be used up to 5 times **ONLY** if the blanket has been closely inspected and fabric is **NOT** compromised.



2. Unroll the fire blanket from the middle as shown.



4. Ensure the blanket is tight all the way to the ground. Once in position, the blanket should not be removed until emergency services have assessed the situation.



ENVIRONMENT PROTECTION

Recycle unwanted materials instead of disposing of them as waste. All tools, accessories and packaging should be sorted, taken to a recycling centre and disposed of in a manner which is compatible with the environment. When the product becomes completely unserviceable and requires disposal, drain any fluids (if applicable) into approved containers and dispose of the product and fluids according to local regulations.



Note: It is our policy to continually improve products and as such we reserve the right to alter data, specifications and component parts without prior notice. Important: No Liability is accepted for incorrect use of this product.

Warranty: Guarantee is 12 months from purchase date, proof of which is required for any claim.

Sealey Group, Kempson Way, Suffolk Business Park, Bury St Edmunds, Suffolk. IP32 7AR 01284 757500 @ sales@sealey.co.uk @ www.sealey.co.uk

Original Language Version