

#### INSTRUCTIONS FOR

# **DRAWER 100MM DEEP 75KG CAPACITY**

**MODEL NO: APICD100/200** 

Thank you for purchasing a Sealey product. Manufactured to a high standard, this product will, if used according to these instructions, and properly maintained, give you years of trouble free performance.

IMPORTANT: PLEASE READ THESE INSTRUCTIONS CAREFULLY. NOTE THE SAFE OPERATIONAL REQUIREMENTS, WARNINGS & CAUTIONS. USE THE PRODUCT CORRECTLY AND WITH CARE FOR THE PURPOSE FOR WHICH IT IS INTENDED. FAILURE TO DO SO MAY CAUSE DAMAGE AND/OR PERSONAL INJURY AND WILL INVALIDATE THE WARRANTY, KEEP THESE INSTRUCTIONS SAFE FOR FUTURE USE.



Refer to Instruction Manual


#### 1. SAFETY


- WARNING! Ensure Health & Safety, local authority, and general workshop practice regulations are adhered to when using these drawers and cabinets.
- ✓ Locate the cabinet in a suitable work area.
- Keep the work area clean, uncluttered and ensure there is adequate lighting.
- **WARNING!** Use the cabinet on level and solid ground, preferably concrete.
- Keep the drawer clean and tidy in accordance with good workshop practice.
- $\checkmark$  Keep children and unauthorised persons away from the work area.
- **DO NOT** use the cabinet for any purpose other than that for which it is designed.
- DO NOT use the cabinet outdoors.
- DO NOT place the cabinet in a damp or wet location or an area where there is condensation.
- DO NOT clean the cabinet or drawers with any solvents which may damage the surfaces or the protective coating.
- DO NOT move the cabinet when there are items placed inside.
- **DO NOT** step on the drawers.
- **DO NOT** overload the drawers or cabinet.

#### 2. INTRODUCTION

Drawer for model no's APICCOMB02, APICCOMB05 and APICCOMB07. Heavy duty ball bearing drawer slides with a load bearing of up to 75kg. **Dimensions:** 

APICD100: (W x D x H): 777 x 330 x 100mm. APICD200: (W x D x H): 777 x 330 x 200mm.

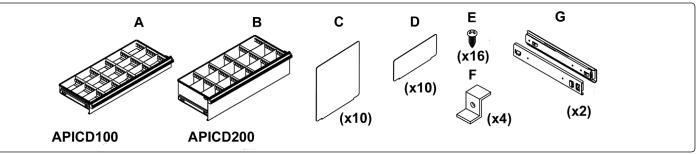


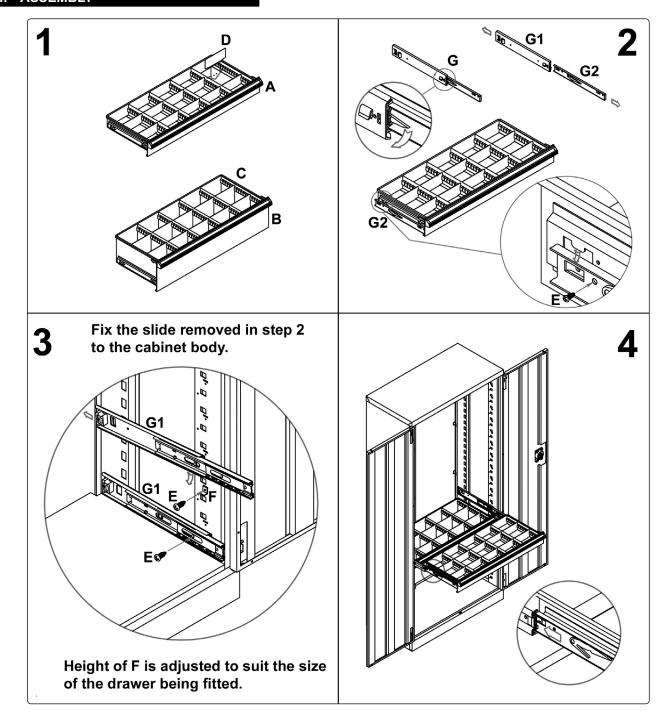


### 3. CONTENTS

Unpack the contents of the box and check against the parts list/diagram. If there are any parts missing, contact your local Sealey stockist.

Part No.	Part Name	No.
A or B	APICD100/APICD200	1
C or D	APICD100/200 Dividers	10
E	Screw	16
F	Bracket	4
G	Sliders	2





## **Environmental Protection**



Recycle unwanted materials instead of disposing of them as waste. All tools, accessories and packaging should be sorted, taken to a recycling centre and disposed of in a manner which is compatible with the environment. When the product becomes completely unserviceable and requires disposal, drain off any fluids (if applicable) into approved containers and dispose of the product and the fluids according to local regulations.

NOTE: It is our policy to continually improve products and as such we reserve the right to alter data, specifications and component parts without prior notice. **IMPORTANT:** No liability is accepted for incorrect use of this product.

WARRANTY: Guarantee is 12 months from purchase date, proof of which will be required for any claim.

IP32 7AR



Sole UK Distributor, Sealey Group. Kempson Way, Suffolk Business Park, Bury St. Edmunds, Suffolk.



**1** 01284 757500



www.sealey.co.uk



01284 703534



sales@sealey.co.uk