

Guided Flush Trim Two Flute

For trimming and bevelling timber, lippings and plastic laminate edges.

D inch	C inch	B inch	OL inch	Product Ref.	Shank [1/4"	Diameter 1/2"
3/8	1/2	3/8	2-1/8	U*T091	V	-
3/8	1	3/8	2-5/8	U*T092	~	-
1/2	1/2	1/2	2-1/8	U*T093	~	-
1/2	1	1/2	2-5/8	U*T094	~	~
1/2	1-1/2	1/2	3-7/8	U*T096	-	~
1/2	2	1/2	4-1/4	U*T097	-	~



For extra fine trimming and longer life.

D inch	C inch	B inch	OL inch	Product Ref.	Shank E 1/4"	Diameter 1/2"
1/2	1/2	1/2	2-1/4	U*T098	V	-
1/2	1	1/2	2-5/8	U*T099	~	~



Shank Mounted Flush Trim Plunge

For trimming and bevelling timber, lippings and plastic laminate edges.





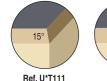
D	С	В	OL	Product	Shank Diameter		
inch	inch	inch	inch	Ref.	1/4"	1/2"	
1/2	1/4	1/2	1-3/4	U*T100	~	-	
1/2	1	1/2	2-1/2	U*T102	~	-	
1/2	1-1/4	1/2	2-3/4	U*T103	~	-	
5/8	1	5/8	2-1/2	U*T105	~	-	
3/4	1	3/4	2-1/2	U*T106	~	~	
3/4	1-3/4	3/4	3-3/4	U*T107	-	~	



Guided Bevel Trim

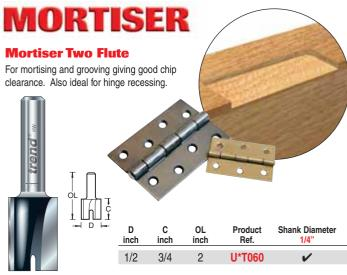
Gives a smooth bevel finish for laminates and other materials. Bearing follows the board beneath.





10.		25. ₹	//
Ref. U*	T111	Ref. U*	T113

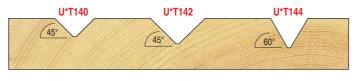
A deg.	D inch	C inch	B inch	OL inch	Product Ref.	Shank Diameter 1/4"
75°	5/8	1/4	1/2	2-1/8	U*T111	/
65°	23/32	1/4	1/2	2-1/8	U*T113	~



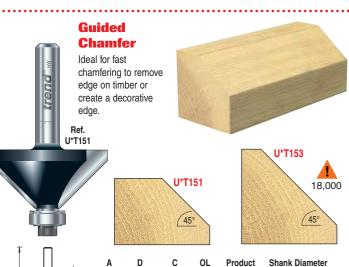


chamfering to remove an edge on timber or to create a decorative edge.





Ŧ N	A deg.	D inch	C inch	OL inch	Product Ref.	Shank Diameter 1/4"
	45°	3/8	5/16	1-5/8	U*T140	V
c	45°	1/2	1/2	1-3/4	U*T142	~
ă b	60°	1/2	5/8	1-5/8	U*T144	V
	00	1/2	5/0	1 3/0	0 1144	•



inch

5/8

3/4

OL

inch

2

Product

Ref.

U*T151

2-3/4 U*T153

D

inch

1-1/4 45° 1-29/32

deg.

45°

Shank Diameter

1/2

1/4"