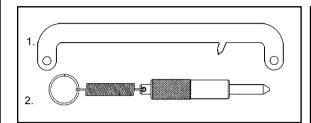


VS117

FLYWHEEL TDC SETTING TOOL & LOCK PIN.

For: VAUXHALL Diesel 1.7 update

Models: Astra-F, Astravan, X17DTL diesel engines (1993 onward)



STANDARD PARTS LIST

- I. VS117/01 Flywheel TDC setting tool.
- 2. VS117/02 Locking pin.

1. SAFETY INSTRUCTIONS

- ✓ Maintain the tool in good and clean condition for best and safest performance.
- WARNING! Ensure all health and safety, local authority, and general workshop practice regulations are strictly adhered to when using this tool.
- ✓ Use the VS117 for the retention of timing position only.
- X DO NOT use VS117 for locking the flywheel to counter hold when removing the vibration damper/drive gear.
- X DO NOT use tool if damaged.

IMPORTANT: Always refer to the vehicle manufacturer's service instructions, or proprietory manual to establish the current procedure and data. These instructions for use are provided as a guide only.

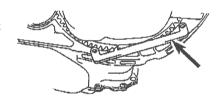
2. OPERATING INSTRUCTIONS

2.1. Flywheel TDC setting tool. (X17TDL engine - 97). VS117/01

The VS117/01 flywheel TDC setting tool is essential to determine the flywheel/crankshaft TDC position when removing or installing timing belt and establishing or checking correct engine timing position.

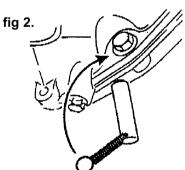
2.1.1. Attach the tool to the flywheel housing to provide the pointer position on which to align the TDC mark (fig 1).

fig 1.



- 2.2. Flywheel locking pin. (X17DTL engines 97-). VS117/02
 - Use pin in place of setting tool (2.1) on the latest engines having a two-part oil pan.
- 2.2.1 Insert the locking pin through a hole in the gearbox bell housing and lock the flywheel/crankshaft at 1st cylinder TDC position.
- 2.2.2. Carefully turn the crankshaft via the bolt of the timing belt pulley gear in the normal direction of engine rotation until the pin can be located in the flywheel.
- 2.2.3. The pin is supplied with a retaining spring which must be attached to a convenient bolt in order to keep the pin in its hole during work.

Note: Keep tools clean and stored in a safe dry area when not in use.



IMPORTANT: No responsibility is accepted for incorrect use of this equipment.

WARRANTY: Guarantee is 12 months from purchase date. Proof of purchase will be required for any claim. INFORMATION: Please call us for a copy of our latest catalogue.



Sealey GroupBury St. Edmunds,
Suffolk.



01284 757500 01284 767626

E-mail: sales@sealey.co.uk

Original Date:-

220498

Version Nbr:-Date Modified:-

N/A